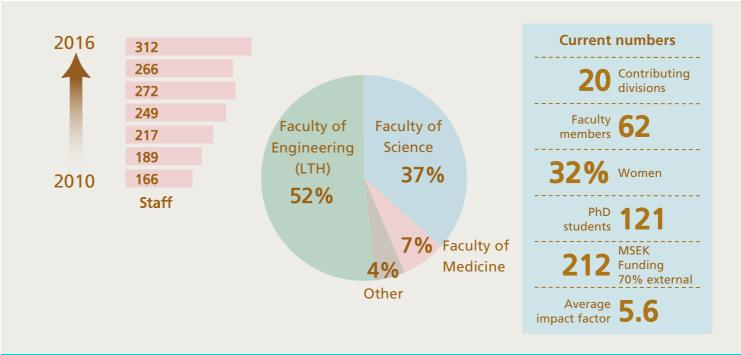


NANOLUND ANNUAL REPORT 2016



2016 IN BRIEF



HISTORY

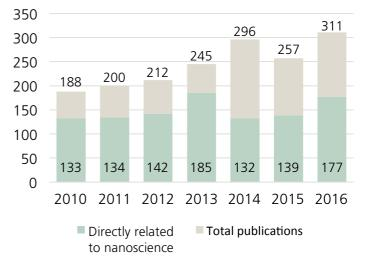
- **1988** Lars Samuelson initiates the Nanometer Structure Consortium (nmC)
- 2010 Strategic Research Area funded by the Swedish Government
- 2015 nmC becomes NanoLund, the Center for Nanoscience at Lund University

TRENDS



Basic funding External funding (University & Strategic Research Area)

Total number of publications



FOREWORD



A GREAT PLACE TO DO NANOSCIENCE

During 2016, positive trends from the previous years have consolidated. Since NanoLund became a Strategic Research Area in 2010, the external funding raised by Nano-Lund research groups has more than doubled. Our international visibility remains high, with an average impact factor of more than 5.5 across all our nanoscience publications, about 100 invited and plenary talks given at international conferences, and the start of the organization of the IVC-21, an international congress in advanced technology, materials science, nanotechnology and bioscience that will bring more than 1000 attendees to Malmö in 2019. During 2016 we also developed a Strategic Plan for the period 2016-2020, and we began the planning for a new Lund Nano Lab in Science Village Scandinavia

 building a bridgehead for what we hope and expect will become a lively and highly interconnected Lund University campus in the vicinity to MAX IV and ESS.

On behalf of all of us at NanoLund, I would like to say Thank You to our very many supporters who make all of this possible: our funders, the university and regional leaders as well as industry representatives and our international collaborators and colleagues. We are very much looking forward to continuing our exciting journey together with you.

HEINER LINKE NANOLUND DIRECTOR

ORGANISATION

HOW NANOLUND IS SET UP

NanoLund is a truly crossdisciplinary research center, engaging in total more than 300 scientists, teachers and staff from more than 20 divisions over three faculties - Engineering (LTH), Science and Medicine.

The NanoLund Management is led by an **Executive Group** with responsibility for day-to-day management and long-term planning. NanoLund is organized into six research areas:

- Materials Science
- Quantum Physics
- Nanoelectronics & nanophotonics
- Nanoenergy
- Nanobiology & nanoneuroscience
- Nanosafety

The scientific work is enabled and supported by four key resource areas, namely: Lund Nano Lab (LNL), Lund Nano Characterisation Labs (LNCL), Nanoeducation and Nanovation.

Each research- and resource area has a coordinator and a co-coordinator, who have important roles in prioritizing activities and developing strategic aims.

NanoLund is headed by a **Board**, which takes strategic and formal decisions.

The center is advised by an international **Scientific Advisory Board** and by an **External Advisory Council** from society, academia and industry.

From 2016-2020 NanoLund works with the following long-term strategic aims:

Highly controlled nanostructures

To realize, model and characterize nanostructures, devices and systems with atom-level control.

Fundamental science for future devices

To discover fundamental physics, materials science and paradigms that may lead to future energy and ICT devices with enhanced performance.

Tools for single-cell biomedicine

To develop sensors, probes, stimulators and singlemolecule methods for single- and few-cell biomedicine.

A Great Place to do Nanoscience

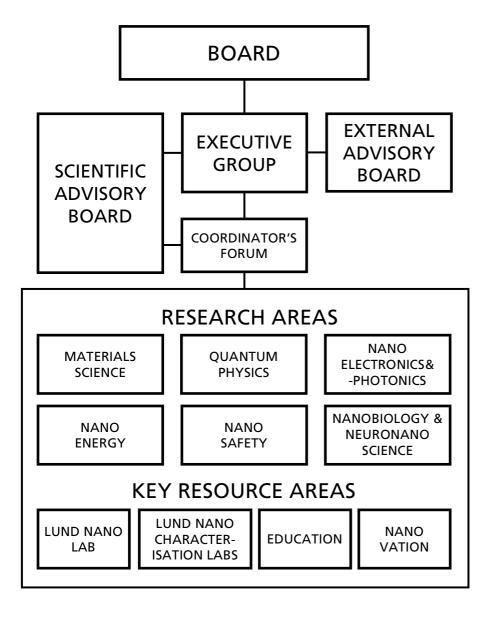
To be an internationally highly visible nanoscience center that offers exceptional scientific opportunities, training and career development.

Nanomaterials industry

To establish an ecosystem that integrates education, research, R&D and pilot production to take ideas from research to the marketplace.



NANOLUND 2016 SCIENTIFIC ADVISORY BOARD



ALIVISATOS

NanoLund Board Members:

Viktor Öwall (Chair), Dean, LTH Ulf Karlsson, Professor, Linköping U. Frida Lindberg, Student rep. Heiner Linke, Director, NanoLund Sara Linse, Science faculty Camilla Modéer, IVA Stephanie Reimann, LTH Regina Schmitt, Student rep. Jens Schouenborg, Medical faculty Reine Wallenberg, LTH Tord Wingren, Huawei

Executive Group:

Heiner Linke (Director) Lars Samuelson (Vice-Director) Anneli Löfgren (Co-Director) Anders Mikkelsen (Co-Director)

External Advisory Board:

Camilla Modéer (Chair), IVA Ola Asplund, IF Metall Sarah Fredriksson, Genovis AB Peter Honeth, former State Secretary Ulf Karlsson, Linköping University Ilmar Reepalu, Region Skåne Tord Wingren, Huawei

Coordinator's forum:

Consists of: Executive group (4), Chair of the Board, 20 area coordinators and co-coordinators and 2 student representatives to the Board

RESEARCH

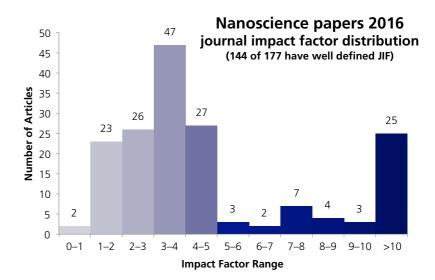
2016 **METRICS** 62 **Members** (Group Leaders, Teachers and Managers) 21 Affiliated Members 311 Publications in total by members, of these 177 specifically in Nanoscience, and of these 25 with journal impact factor (JIF) > 10 11 Papers in Nature, Nat. family, Science & PNAS 10 Nano Letters 25 **Conference Papers** 24 PhD Dissertations 5.6 Average impact factor (144 of 177 publications have a well-defined JIF)


SCIENTIFIC PROGRESS

Scientific publications are the culmination of our core activities. In 2016, our numbers have grown, most significantly with an influx of post-docs (an increase of 49% over last year) and PhD students (a 17% increase over last year). This is a reflection of the success of proposals in the previous years.

NanoLund members continue to publish at the forefront of nanoscience, with just over 14% of publications relevant to nanoscience in 2016 being published in journals with a journal impact factor larger than 10. The bibliometrics of Nano-Lund in the field of nanowires has for many years been on a par with the other world-leading research centres at UC Berkeley and Harvard.

We are very proud of our 24 PhDs graduated in 2016 and wish them all a brilliant career.





PUBLICATION HIGHLIGHTS OF THE YEAR



ARTICLE Constraints and crystal phase switching in GaAs nanowires

NATURE NanoLund PI: *Kimberly A. Dick* doi:10.1038/nature17148

Interface dynamics and crystal phase switching in GaAs nanowires

Controlled formation of non-equilibrium crystal structures is one of the most important chal-lenges in crystal growth. Catalytically grown nanowires are ideal systems for studying the fundamental physics of phase selection, and could lead to new electronic applications based on the engineering of crystal phases. Here we image gallium arsenide (GaAs) nanowires during growth as they switch between phases as a result of varying growth conditions. We find clear differences between the growth dynamics of the phases, including differences in interface morphology, step flow and catalyst geometry. We explain these differences, and the phase selection, using a model that relates the catalyst volume, the contact angle at the trijunction (the point at which solid, liquid and vapour meet) and the nucleation site of each new layer of GaAs. This model allows us to predict the conditions under which each phase should be observed, and use these predictions to design GaAs heterostructures. These results could apply to phase selection in other nanowire systems.

Analytical Methods



ANALYTICAL METHODSNanoLund PI: Jonas TegenfeldtCOVER STORYdoi:10.1039/C6AY00443A

Simplifying microfluidic separation devices towards field-detection of blood parasites

The front cover of the April 28th issue of Analytical Methods is decorated by a picture from an article by NanoLund researchers reporting a new simple design for enrichment of blood parasites from a sample of blood.

An important challenge in combating infectious disease is rapid diagnosis. This can be solved by for example direct observation of the responsible pathogens. However, in many diseases the pathogens appear at a very low concentration making enrichment essential for the successful detection. The study shows a design based on advanced multilayer SU8 processing to sort and enrich parasites based on their shape and size from blood. This opens up for improved diagnosis of parasite-borne disease such as sleeping sickness.

2016 SELECTED HIGHLIGHTS PER RESEARCH AREA

MATERIALS SCIENCE

Subareas:

- Controlled fabrication of advanced nanostructures
- Characterisation and properties
- Developing new processes and applications

Coordinator & Co-coord.:

Reine Wallenberg Maria Messing

QUANTUM PHYSICS

Subareas:

- Transport Physics
- Quantum Information
- Optical Physics

Coordinator & Co-coord.: Stephanie Reimann Niklas Sköld

NANOELECTRONICS AND PHOTONICS

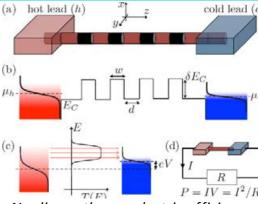
Subareas:

- Nanoelectronics
- Spin based devices
- Nanophotonics

Coordinator & Co-coord.: *Mats-Erik Pistol Erik Lind* Working in the pirority "Highly controlled nano-structures", we published on the experimental realisation of very precise lateral control of the composition of 1D nanowires to realize graded, "ratchet"-like heterostructure energy barriers. The devices show clear rectifying behaviour and open the door to new types of experiments.

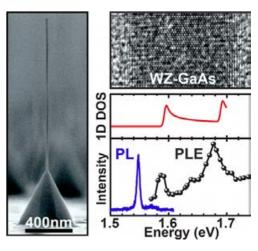
Designed Quasi-1D Potential Structures Realized in Compositionally Graded InAs_{1-x}P_x Nanowires Nano Lett. **16**, 1017 (2016)

One focus in the area of quantum physics is on thermodynamics and energy conversion at the nanoscale. We published a theoretical investigation of nonlinear ballistic thermoelectric transport in a superlatticestructured nanowire, showing that the efficiency can remain high even when operating at significant power.



Nonlinear thermoelectric efficiency of superlattice-structured nanowires Phys. Rev. B, **94**, 115414 (2016)

N. Vainorius et. al. set the stage for fabricating quantum dots with full 3D confinement with optical investigations of narrow (to 10 nm diameter), wurtzite GaAs nanowires. Combining photoluminescence excitation spectroscopy with transmission electron microscopy, we extracted electron and hole effective masses. Nano Lett. **16**, 2774



NANOENERGY

Subareas:

- Nanowire photovoltaics
- Light Emitting Diodes
- Nanothermodynamics

Coordinator & Co-coord.: Magnus Borgström Peter Samuelson

NANOSAFETY

Subareas:

- Work place exposure to physiological effects
- Molecular mechanisms to effects on living cells
- Action mode to societal & environmental impact

Coordinator & Co-coord.:

Tommy Cedervall Anders Gudmundsson

NEURONANOSCIENCE AND NANOBIOLOGY

Subareas:

- Nanowires for interation with neurons
- Fundamental Cellnanowire interactions
- Single-molecule and Single-cell biophysics

Coordinator & Co-coord.:

Jonas Tegenfeldt Jens Schouenborg With LEDs based on radial quantum-well structures in the AlGaNP system, working in the priority "Fundamental Science for future devices", we demonstrated the application of materials science all the way to working device structures in a collaboration with researchers from Lyngby and Halmstad. Nano Lett. 16, 656 (2016)

n-GaP

p-GalnP

p-GaP

1 µm

Galn

₹

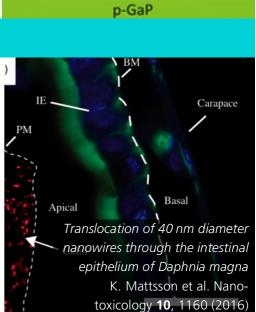
AlGalnP

SiN,

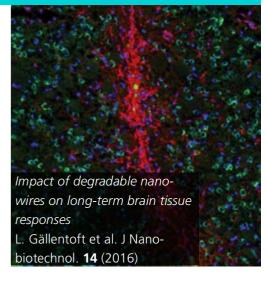
n-Galn

i-GalnP

Apart from our initial work in establishing a NanoSafety Centre with the project "Small & Safe", we have evaluated the effect of NW diameter on the gut penetrance of NWs in Daphnia magna. Our results show that the feeding behavior of animals may enhance the ability of NWs to penetrate biological barriers.



As a part of our work in the priority "Tools for single-cell biomedicine", we investigated whether implanted degradable nanowires offer any advantage over non-degradable nanowires. SiOx-coated gallium phosphide nanowires and bio-stable hafnium oxide-coated GaP nanowires embedded in rat brains were compared in the study.



SCIENTIFIC VISIBILITY AND COMMUNICATION

2016	SCIENTIFIC TALKS		
87	Invited Talks		
13	Keynote & Plenary		
	2 INVITED TALKS MRS Fall Meeting		

Magnus Borgström

Boston, USA

Nanowire tandem solar cells and Nanowires for high efficiency photovoltaics NanoLund members work hard to disseminate scientific results. In 2016 we have collectively been to at least 23 different countries disseminating our scientific work in nanoscience. A few notable talks are highlighted here.



KEYNOTE TALK INOW in Munich, Germany

Lars Samuelson Nanowire-based Materials for Optoelectronic Applications



INVITED TALK APS March Meeting 2016 in Baltimore, USA

Heiner Linke

Reversible electron-hole separation in a hot-carrier solar cell

KEYNOTE TALK APS March Meeting 2016 in Baltimore, USA

Peter Schurtenberger

Soft particles with anisotropic interactions

INVITED TALK IWN 2016 Orlando, USA

Maryam Khalilian

AlGaN Material Structures for UV-LEDs Based on Dislocation-Free GaN Platelets



INVITED TALK XXV International Materials Research Congress in Cancun, Mexico

Christelle Prinz

Interactions of semiconductor nanowires with living cells and tissues



INVITED TALK IMS 2016 San Fransisco, USA

Erik Lind Nanoscale III-V FETs and NW Devices

Geographical distribution

Invited Talks (size proportional to number)

Keynote & Plenary Talks



INVITED TALK Microfluidics Congress, London, UK

Thomas Laurell

Acoustic nanoparticle trapping and enrichment enables a rapid route to biomarker analysis in extracellular vesicles



PRIZE WINNER LECTURE ICPS 2016 in Beijing, China

Kimberly Dick Thelander

Design of advanced onedimensional semiconductor nanowire materials



INVITED TALK ICPS 2016 in Beijing, China

Anders Mikkelsen

Scanning Tunneling Microscopy and Spectroscopy of III-V Nanowire Devices to the Atomic Scale and During Operation

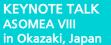


INVITED TALK CECAM worshop, Lugano, Switzerland Sara Linse Co-aggregation of amyloid peptides



INVITED TALK 5th SMMSS International Conference, Perugia, Italy Ivan Scheblykin

Luminescence of organo-metalhalide perovskites probed at micro- and nanoscales



Joachim Schnadt

Ambient pressure XPS in the Real-Time Monitoring of Thin Film Growth



INVITED TALK Animal Vegetal Mineral-Boden Research Conference 2016 in Yallingup, Australia Tommy Nylander The non-lamellar lipid aqueous interface and biomolecular

FUNDING

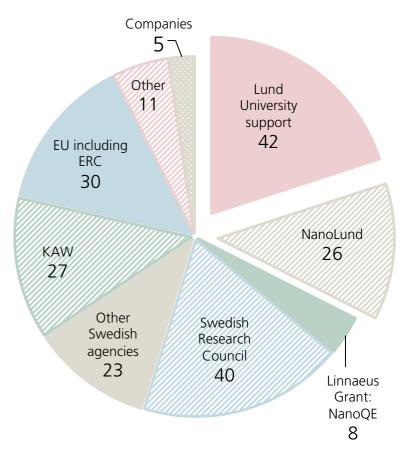
2016	INCOME IN MSEK
212	total income, of which
68	from the University and Strategic Research Area funding and
144	is external funding won in competitive calls. Breaking down the individual contri- butions there is about
40	from the Swedish Research Council (VR),
30	from EU H2020 funding including ERC,
27	from the Knut and Alice Wallenberg foundation (KAW),
23	from other Swedish funding organisations, SSF and The Swedish Energy Agency,
11	from other grants,
8	Linnaeus grant (NanoQE) &
5	from companies.

NANOLUND INCOME FOR 2016

Our funding comes from a wide range of national and international funding agencies. This ensures that our interdisciplinary environment has the necessary resources to conduct nanoscience research at the highest international standard.

The total income is evaluated as the income of members, weighted with their degree of participation in NanoLund.

NanoLund Incomes 2016 (MSEK)



A great big **THANK YOU**

to those who fund our research!

EUROPEAN FUNDING

The NanoLund environment continues to apply for projects, individual funding, and to be active on a European level.

In 2016 members of NanoLund:

- Include 7 ERC awardees
- Participate in 18 EU projects
- Coordinate 5 EU projects, and an **MSCA Individual Fellowship**



LUND

Swedish

VINNOV

Energy Agency

FORMAS





Forskningsrådet för hälsa, arbetsliv och välfärd



SWEDISH FOUNDATION for STRATEGIC RESEARCH



Vetenskapsrådet










Horizon 2020 European Union funding for Research & Innovation

Also funding us are:

STINT Jivestedts SFO Kocks **Magnus Bergvall** Carl Trygger Hjärnfonden Segerfalk **KMA** Fysiografen







Sparbank

European Commission

Sten k



INFRASTRUCTURE



Ivan Maximov, Coordinator of LNL



Maria Huffman, LNL Operations Manager

The Lund Nano Lab (LNL)

NanoLund is the host of and responsible for LNL, an open access state-of-the-art scientific nanofabrication facility. LNL trains about 100 students per year, is integrated in the national



facility MyFab, and is also (together with nCHREM) part of the European NFFA-EUROPE distributed nanofoundry and nanoanalysis infrastructure. LNL has an Epitaxy lab advanced tools for 'bottom-up' growth of III-V semiconductor epitaxial layers, and nanostructures. It also has a Process lab with the necessary tools for 'top-down' fabrication & characterization of nanostructures.

Key features of LNL are:

- Fabrication and analysis of nanometer-scale structures
- Integration between epitaxy and processing
- Open cleanroom facility for both academic research and companies
- 650 m² ISO 5-7 cleanrooms for cutting edge nanofabrication








2016 LNL STATS 2016 HIGHLIGHT

57 08	5 Hours
	booked
147	Active users, of whom
125	are users from university, and
29	are commercial
83	Total tools, of these
62	tools are bookable

Tunnel Field-Effect Transistors that operate with a record subthreshold swing below the fundamental thermal limit of 60 mV/dec. (kT/q) were fabricated at LNL and the results presented at IDEM 2016. Transistor channels down to 11 nm diameter were demonstrated and further improvement in the etching technology currently provides currently 6 nm nanowires in transistor structures.

The transistors provide a drive current of about 10 μ A/ μ m at Vds=0.3V, exceeding the values of state-of-the-art Si FinFET and SOI foundry technology at the 16 and 20 nm nodes, respectively. The technology is a key for the VR Research Environment Grant "Electronics beyond kT/q" granted to Lars-Erik Wernersson's group at EIT which represents a large user grouping at LNL.









Reine Wallenberg, Manager nCHREM

Lund Nano Characterisation Labs

NanoLund possesses an extremely wide range of world-class characterization techniques ranging from microscopes capable of single-atom imaging to facilities for telemetric monitoring of animals. These characterization laboratories are, in contrast from the Lund Nano Lab, distributed across Lund University.

NanoLund's interdisciplinary environment spans the departments of physics, chemistry, biology, medicine, and electrical engineering at Lund University. Researchers at these departments are involved in groundbreaking methodological developments in areas such as: electrical and optical nanocharacterization, ultra-fast laser spectroscopy, scanning probe microscopy, transmission electron microscopy, synchrotronbased imaging, spectroscopy and scattering, nanosafety, computational quantum chemistry, biocompatible nanoelectrodes, and many-body and transport theory.

Members of NanoLund are also users of major cutting-edge characterization facilities at Large scale Research infrastructures both in Lund and worldwide.

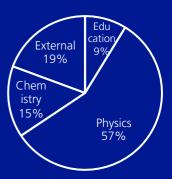
nCHREM - National Center for High-Resolution Microscopy

State-of-the-Art tools for Electron Microscopy

The facility is situated within the Chemical Center at Lund University. We offer expertise in imaging, element analysis, and sample preparation for a wide variety of sample types. The nCHREM also provides equipment for element analyses, specimen preparation, image calculation, processing and documentation, including equipment for plungefreezing of liquids and cryogenic imaging. We have experience in problem solving and many industrial partners have used our expertise.

The facility has analysed all kinds of materials from biological samples to high-tech electronic chips. We also give advice how to best prepare samples and troubleshooting for other facilities.







NEWS

NANOLUND AND PRONANO IN SCIENCE VILLAGE SCANDINAVIA

In 2016 NanoLund took the decision to abandon plans for the expansion of the Lund Nano Lab in its old location and instead prospect a new research environment and lab in Science Village Scandinavia (SVS) right between MAX IV and ESS in the Brunnshög area of Lund.

After MAX IV, NanoLund becomes one of the first research environments at Lund University to commit to a permanent presence in SVS.

As part of the effort, a co-location of the proposed ProNano nano pilot production facility is prospected alongside LNL.

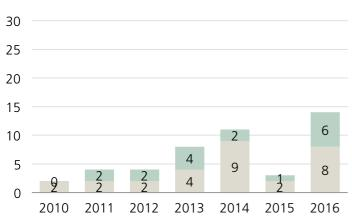
PARKSTADE

VINDARNAS PARK

EDUCATION

2016	ENGINEERING NANO- SCIENCE STATS
72	Undergraduate applicants with the Nanoscience programme as their first choice, of which
57	offered a place
19.64	Grade point average needed for high school students ("meritvärde", scale is 1-20)
1.45	Needed on national SAT equivalent (Swedish "hög- skoleprov", scale 0-2)
14	Licentiate degrees completed

NanoLund Lic. theses 2010-2016



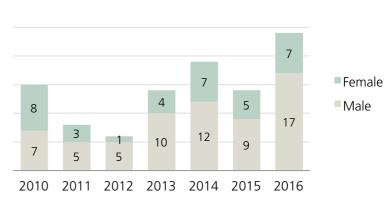
UNDERGRADUATE EDUCATION

The Engineering Nanoscience curriculum at LTH (Faculty of Engineering) is one of the few complete degree programmes in nanoscience in the world that starts at university entrance level and leads to a Master's degree. It was initated in 2003 by NanoLund scientists.

The programme is a unique symbiosis of education and research. Teaching is driven by high-level research activities in the field, and research benefits from the highly qualified graduates leaving the programme. It provides a holistic perspective of nanoscience, in which specially designed courses in biology, biochemistry and medicine broaden the foundation provided by subjects such as physics, maths and chemistry.

The number of applicants has been roughly steady (fluctuating with about ± 8 persons) since 2010 when the modern programme was instigated.

NanoLund PhD Theses 2010-2016






GRADUATE EDUCATION

NanoLund is Sweden's largest research environment for interdisciplinary nanoscience and nanotechnology, engaging more than 120 PhD students in sciences ranging from engineering to natural sciences and medicine. PhD students constitute roughly 1/3 of the staff engaged in NanoLund and are an important and integrated part of the research conducted. At the bottom of the opposite page are the trends for completed licentiate and doctorate theses from 2010, with gender specific statistics.

OUTREACH

NanoLund members perform many outreach activities during the year apart from the visibility garnered by press releases propagating on the internet. Some of the most important of these are popular science talks and outreach to the public, local schools and our undergraduate recruitment base. Below is a representation of a 3D interactive tour of lab facilities used in demonstrations.

2016	OUTREACH STATS	
74	Online appearances in articles and newsitems	
36	Popular science talks,	
13	of which in high schools	
7	News Articles	
5	Exhibitions	
3	Pop. Sci. Articles	
3	Debate Articles	
2	Videos	
1	Book Chapter	



2016 SELECTED NEWS, EVENTS AND AWARDS



IUPAP AWARD 2016-08-05

Kimberly Dick Thelan-der was awarded the IUPAP Young Scientist Prize in Semiconductor Physics at ICPS2016 in Beijing, China

Kimberly was awarded a Young Scientist Prize and also presented a prize lecture on "Design of advanced one-dimensional semiconductor nanowire materials" in a plenary session of ICPS2016 dedicated to the prize winners. In the words of the committee she was awarded the prize: "for her work to control and understand growth of nanowires, including threedimensional structures, superlattices, crystal phase engineering and bandgap design".



NEW PROFESSORSHIP 2016-02-18

February 18th the Vice-Chancellor appointed Magnus Borgström Professor in Materials Science with specialization in epitaxy.

ERC GRANT 2016-02-22

Christelle Prinz was granted an ERC Consolidator grant of 2.62 M Euro for 5 years. The amount includes funds for acquiring a STED microscope. The project named *Nano-Pokers* aims at studying cell heterogeneity in tumours using nanowire arrays.



Anders Mikkelsen has been

microelectronics processing,

interfaces community in the

materials, technology and

elected a fellow of the American

Vacuum Society (AVS) the oldest

AVS FELLOW

2016-06-23

world.



Parallel computing with molecular motor-propelled agents in nanofabricated networks PNAS **113** no.10, 2591 (2016)

COMPUTING WITH MOLECULAR MOTORS 2016-04-19

A computer with nanofabricated channels explored by protein filaments propelled by molecular motors correctly found all possible solutions to a combinatorial problem in parallel using less energy than todays computers.

DELUIDIO



FUNDING FOR ACCONEER 2016-12-19

Lund Nano Lab user Acconeer AB has raised 60 million SEK in equity during the summer, Rapidus reports. About 60% of the money comes from new investors. The new investment is expected to last until a full scale production is running.



NANOMAX AT MAX IV 2016-12-19

NanoMAX is a flagship beamline of MAX IV that will allow experiment using nano-focused hard X-rays to look inside complete photovoltaic structures during electrical operation or syntheses. Resolution better than 50 nm has already been demonstrated.

MSW 2016 IN LUND 2016-05-17

Lund University is hosting the The Micronano Systems Workshop 2016. It is chaired by Jonas Tegenfeldt from NanoLund. The highly interdisciplinary conference covers a wide range of topics from fundamentals to applications.



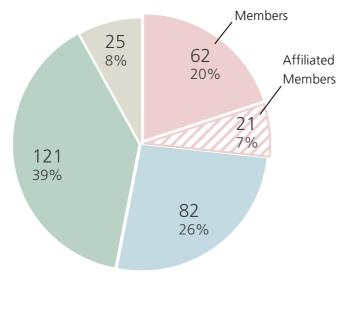
RAITH EBL WORKSHOP 2016-12-19

Raith and Lund Nano Lab organized a two-day workshop on applications of electron beam lithography (EBL) in nanoelectonics, bio-physics, photonics and X-ray optics. The WS included hands-on sessions with the Raith Voyager EBL installed at LNL.



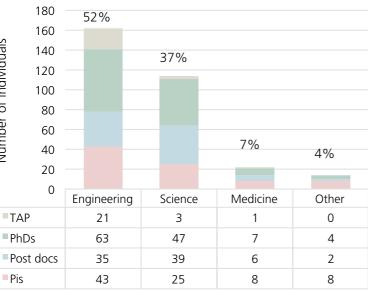


People per personnel category 2016



Principal Investigators Post docs / researchers PhD students TAP

NanoLund people by faculty, 2016



PERSONNEL & MEMBERSHIP

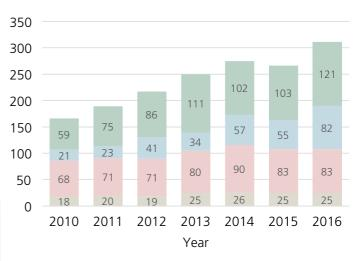
There has been a significant increase in this year in the number of Postdocs (+49%) and PhD students (+17%), a direct reflection of increased external funding to NanoLund research. Meanwhile the number of PIs and their average participation in NanoLund (just over 50%) has remained steady. We find this a sign of health that scientific programmes are expanding while the scope is well focused.

GENDER BALANCE


NanoLund strives for gender balance and being a diverse and inclusive workplace. Current stats:

Members:	23% women	77% men
Postdocs:	27% women	73% men
PhD stud.:	40% women	60% men

Personnel trends 2010-2016



Number of individuals





This is the 2016 Annual report for the NanoLund research environment at Lund University presenting scientific, educational, outreach and public impact highlights, progress, data and trends for and up to 2016.

This report is based on material and data compiled and edited by the staff of NanoLund, in particular:

Line Lundfald Communications and Coordination

Martin Stankovski External Relations Office

Anneli Löfgren Administrative Director

Heiner Linke Director



LUND UNIVERSITY

NANOLUND PO Box 118 SE-211 00 Lund

www.nano.lu.se



